2020 Annual Report

Panama Amphibian Rescue and Conservation Project



A project partnership between: Cheyenne Mountain Zoo, Houston Zoo, Smithsonian's National Zoo, Smithsonian Tropical Research Institute, and Zoo New England



Mission

Our mission is to rescue and establish sustainable assurance colonies of amphibian species that are in extreme danger of extinction throughout Panama. We will also focus our efforts and expertise on developing methodologies to reduce the impact of the amphibian chytrid fungus (Bd) and proceed to reintroduction trials.


Cover: We feature the exceptional efforts of our conservation staff working at the Panama Amphibian Rescue and Conservation Center in Gamboa in a time of COVID. Left to Right: Kenia Cabezón, Amaranto Cabezón, Nancy Fairchild, Tina Mejía, Jennifer Warren, Orlando Garcés, Lanki Cheucarama, and Jorge Guerrel.

Goal 1: Ensure adequate physical infrastructure and staffing capacity to effectively manage and breed the living collection.

2020 was a challenging for the Panama Amphibian Rescue and Conservation (PARC) project, as it was for most people and institutions in the world, as we grappled with the COVID-19 human pandemic. COVID-19 severely restricted our operations in 2020 presenting us with a significant challenge in maintain the safety of our employees and the living collection. Our essential staff are now working on staggered schedules and in partitioned areas to reduce overlapping physical work spaces, and we were unable to accommodate volunteers or interns representing a significant reduction in our staffing capacity this year. COVID-19 lockdowns in Panama occurred for much of 2020, and also disrupted our regular research and conservation activities. Research activities have been halted pending guidance from the Panamanian Government and the Smithsonian phased reopening plans. It is in times of difficulty that we truly appreciate being part of a village of committed people. We are especially grateful to our staff who managed to figure out how to keep the wheels turning with considerable personal sacrifice and effort to abide by significant new safety measures. We would also like to thank to our regular donors and foundations who recognized the extent of the impact on our operations and kindly extended performance periods on existing grants and to the individuals who kindly maintained or even increased their regular financial contributions.



Construction of our new insect facility was halted mid-construction due to COVID-19 safety concerns, but the building was completed in early 2021, we are awaiting installation of fire suppression systems and building inspections before we can occupy the new facility. This new 1.600 square feet insectarium has two climate-controlled rooms that can be maintained at different temperatures, allowing a diversity of food items with varying sizes and nutritional properties to meet the needs of our diverse amphibian collection. Each room had redundant AC capacity and is connected to a backup generator. A larger room will be used for rearing crickets, pantry moths, super worms and cockroaches, and a smaller room for rearing springtails and fruit flies in cooler conditions. Entry to the facility is through an entry vestibule to limit escape of insects and the entry of organisms that may disrupt the insect cultures. This space will increase our amphibian rescue and conservation work by expanding our insect production capabilities and diversify our existing food supply for our growing collection of amphibians, which consist of 12 species and more than 1600 individual adult animals. A huge thanks to the STRI Office of Facilities and Engineering who oversaw this project and to the many individual donors, the Cheyenne Mountain Zoo, Zoo New England, the Houston Zoo, the Holtzman Foundation, the Shared Earth Foundation for enabling us to complete it.



Goal 2: Manage genetically viable assurance colonies of 12 species in captivity that are at risk of extinction from chytridiomycosis.

In April 2020 we experienced a failure of both the primary, and backup air conditioner in one of our 7 amphibian pods. The resulting increased temperatures overnight lead to a significant loss amounting to 20% of the genetic lines of Limosa harlequin frogs *Atelopus limosus*, Toad mountain harlequin frogs, *A. certus* and Pirre harlequin frogs *A. glyphus*. We believe the failure was connected to a voltage fluctuation, and have developed a recovery plan focused on preventing recurrence and increasing breeding of the existing collection.

In 2020 we managed to successfully breed 12 pairs of harlequin frogs of the genus *Atelopus*, 1 pair of Crowned treefrogs *Triprion spinosus*, 4 pairs of Lemur leaf frogs *Agalychnis lemur*, develop a new method to rear Vicente's dart frog *Oophaga vicentei* using artificial bromeliads (7 pairs bred) and to produce numerous offspring from Geminis' dart frog *Andinobates geminisae* (9 pairs bred). We have more than 1,600 adult frogs in our captive collection and an updated summary of our existing holding in relation to our population management goals for each species is presented in Table 1.


	Founders alive or represented (Goal = 20)	Pairs Bred to F1 (Goal = 10)	Pairs bred to F2 (Goal = 10)	Total number of frogs in collection (Goal = 300)
Andinobates geminisae	40	18	3	128
Gastrotheca cornuta	22	12	1	29
Oophaga vicentei	36	10	0	50
Atelopus varius (lowland)	51	11	0	552
Craugastor evanesco	45	3	0	61
Atelopus limosus	18	8	0	78
Atelopus certus	17	8	3	85
Atelopus glyphus	17	8	0	242
Triprion spinosa	11	6	6	65
Agalychnis lemur	8	6	0	55
Strabomantis bufoniformis	8	2	0	8
Atelopus varius (highland)	6	4	0	30
Atelopus zeteki	4	5	2	241

Table 1: 2020 Population management report card for the 12 priorityconservation species maintained by the Panama Amphibian Rescue andConservation Project.




Progress towards goal	8
0-24%	
25-49%	
50-74%	
Goal met	

Male Geminis' dart frog Andinobates geminisae transporting a tadpole.
















Our ramped-up breeding efforts (above) allowed us to: (a) Successfully breed 12 pairs of harlequin frogs of the genus Atelopus. b) Breed a pair of *Triprion spinosus*, (c) Breed four pairs of Agalychnis *lemur,* (d) Nine pairs of *Andinoba* using artificial bromeliads.



d a pair of *Triprion spinosus,* (c) Breed four pairs of *Agalychnis geminisae* and, (e) Reproduce seven pairs of *Oophaga vicentei*





Goal 3: Research factors to improve long-term sustainability of the captive collections and increase success of release trials.

Spindly leg syndrome is a relatively common musculoskeletal abnormality that leads to poorly developed forelimbs of newly metamorphosed froglets. This condition is usually associated with captive-rearing of frogs and has been rarely observed in the wild, making it an animal welfare concern for zoos and aquariums. We completed a project with support from the Morris Animal Foundation and The Woodtiger Fund investigating spindly leg syndrome and the role of calcium and phosphate in tap water. The experiment, led by Elliott Lassiter and Orlando Garces found clear evidence linking spindly leg syndrome calcium / phosphate deficiencies in the water used to rear tadpoles. We found that rates of spindly leg syndrome were not connected to the tadpole's diet, but to low levels of dissolved calcium and phosphate in the water used to rear the tadpoles. We recommend that other people encountering spindly leg syndrome test their water for calcium hardness and supplement it with calcium chloride if it is too soft and to reduce the daily quantity of food offered to tadpoles so that they grow more slowly.

We continued to investigate the comparative susceptibility of species in our captive collection using a non-lethal mucusome approach. The project led by Dr. Luke Linhoff is funded by the National Geographic Society, The Woodtiger Fund and the Smithsonian Scholarly Studies Grant. It involves taking a skin mucus sample from the frog and exposing that to the chytrid fungus in a test tube. A dye that selectively stains live zoospores helps us to quantify the inhibitory activity of the frog skin mucus. In addition to ranking the Bd susceptibility of species in our existing amphibian collection, we hope to identify species that have a wide range of susceptibility, that could allow us selectively breed resistant frogs. Luke has found promising results documenting differences in mucusome activity and susceptibility within and between species, but the research is on hold due to COVID-19 restrictions.

We are collaborating with Dr. Gina Della Togna from the InterAmerican University in Panama and is a Smithsonian Research Associate. Gina chairs the IUCN amphibian reproduction working group on developing assisted reproduction methods. To date, Gina's efforts have resulted in 37 pairs from 5 species resulting in 17 egg clutches and viable offspring from all 5 species. We have collected 110 samples from 7 species, 3 different hormone treatments. We have cryopreserved sperm from 6 species and installed a -80 freezer from SI for tissue and genome resource banking. (This ultra-cold freezer, however, has been loaned to the government of Panama to help with Covid vaccine storage). Gina has several Panamanian trainees, and their research has been supported by the government of Panama SENACYT and The Woodtiger Fund.

2020 Research Publications involving collaborations with PARC

Lassiter, E., Garcés, O., Higgins, K., Baitchman, E., Evans, M., Guerrel, J., Klaphake, E., Snellgrove, D., Ibáñez, R. and Gratwicke, B., 2020. Spindly leg syndrome in *Atelopus varius* is linked to environmental calcium and phosphate availability. PloS one, 15(6), p.e0235285.

Rodriguez, C., **Ibáñez, R**., Rollins-Smith, L.A., Gutiérrez, M. and Durant-Archibold, A.A., 2020. Antimicrobial secretions of toads (Anura, Bufonidae): bioactive extracts and isolated compounds against human pathogens. Antibiotics, 9(12), e843.

Kelehear, C., **Ibáñez, R**., Rodríguez, C., Buitrago, S. and Durant-Archibold, A.A., 2020. Sarcophagid myiasis in the bufonid *Rhinella alata* in Panama. Journal of wildlife diseases, 56(3), pp.667-672.

Martin H, C., **Ibáñez, R**., Nothias, L.F., Caraballo-Rodríguez, A.M., Dorrestein, P.C. and Gutiérrez, M., 2020. Metabolites from microbes isolated from the skin of the Panamanian rocket frog *Colostethus panamansis* (Anura: Dendrobatidae). Metabolites, 10(10), e406.

Byrne, A.Q., Richards-Zawacki, C.L., Voyles, J., Bi, K., **Ibáñez, R.** and Rosenblum, E.B., 2021. Whole exome sequencing identifies the potential for genetic rescue in iconic and critically endangered Panamanian harlequin frogs. Global Change Biology, 27(1), pp.50-70.

Yovanovich, C.A., Pierotti, M.E., Kelber, A., Jorgewich-Cohen, G., **Ibáñez, R.** and Grant, T., 2020. Lens transmittance shapes ultraviolet sensitivity in the eyes of frogs from diverse ecological and phylogenetic backgrounds. Proceedings of the Royal Society B, 287(1918), e20192253.

Ramírez, J.P., Jaramillo, C.A., Lindquist, E.D., Crawford, A.J. and **Ibáñez, R.,** 2020. Recent and rapid radiation of the highly endangered harlequin frogs (*Atelopus*) into Central America inferred from mitochondrial DNA sequences. Diversity, 12(9), e360.

Rodríguez, A., Mundy, N.I., **Ibáñez, R.** and Pröhl, H., 2020. Being red, blue and green: the genetic basis of coloration differences in the strawberry poison frog (*Oophaga pumilio*). BMC Genomics, 21, e301.

Savage, A.E., **Gratwicke, B**., Hope, K., Bronikowski, R.E., Fleischer, R.C. 2020. Sustained immune activation is associated with susceptibility to the amphibian chytrid fungus. Molecular Ecology, 29(15), pp.2889-29903. DOI: 10.1111/mec.15533

Rodriguez, C., **Ibáñez, R.,** Ng, M., Spadafora, C., Durant-Archibold, A.A. and Gutiérrez, M., 2020. 19-Hydroxy-bufalin, a major bufadienolide isolated from the parotoid gland secretions of the Panamanian endemic toad *Rhinella centralis* (Bufonidae), inhibits the growth of *Trypanosoma cruzi*. Toxicon, 177, pp.89-92

		Revised 18 Jan 2020 Robert 24 Junio	the and I have a local state					A.M.A.
PLOS ONE		PRIMARY RESEARCH ARTS	icie	MILEY	metabolites	(MOP)	Roman 1 Processing Roman 1 Aug. 2 100: 22 22 June 2 2020 00150 PARTIELS	CONTRACTO MILLY
	Spindly leg syndrome in Atelopus varius is linked to environmental calcium and phosphate availability		uencing identifies the po d critically endangered P		Metabolites from Microbes Isolate the Panamanian Rocket Frog Color (Anura: Dendrobatidae) Ontro Mete 8, ¹⁴⁰ , Rome Date ¹⁴ , Lucettin Met	stethus panamansis	Sustained immune to the amphibian cl	activation is associated with susceptibility wtrid fungus
	Ellist Lassler', Orlando Sanda', Kalinen Nggin, ¹⁴ , Die Baltoiner', Mallee Dann', Jorg Danne', des Explaint, Some Entgenet, Malerie Balter, ¹⁴ Bein Gebrachter, ¹⁴	Alloon Q. Byme ^{1,2} Co Roberto Balles ^{1,2} Erica I	orione L. Richards-Zawacki [®] Jamie Droe Rosenthium ^{1,2}	• Voyles ⁴ Ke B ²	Andrein Marentoin-Candradhe-Rodrigann ¹ , Pinter C. Documenter ¹ Comm de Boultonnalait y Dacadeministe de Desgas, Institute de situ Tanningie (POINCHEAT ADP, Caryon, Passaue Bibl 1998).	Incontiguiones Constitue y ferminin de Tenense constitutiones erg pa	Anna E. Savage ¹³ Bria Robert C. Fleischer ²	s Gratwicks ¹ Katharine Hope ⁴ Edward Bronikowski ⁴
(Receiption)	1 Forward-baseline bases and "Garward' Figure Statistics" hypothesis from the forward figure and the statistic bases and bases for the first the statistic bases and the st	¹ /Department of Internetional Advects Adva. and Hanggares. United by A Contraction Manager, Bankara, On Adv ¹ /Department of Manager Manager ¹ /Department of Manager Manager, An Operations of Manager Manager, An Operations of Manager Manager, An	Abstract Ausliding soliticitian is a napitity changing and By to autoity adaptit the face of extenses and related hardways from granical photograps or with estimative data to the long algorithm.	Notice pressures. In Paramit, here cleanly new and designer article) are threadered laters has hyriters desireducial (26). Once	 Experiment of Restrictions, Adverse Nagethera Linux and Syst Statistication Strate of Marcin Science, Science Teamer, 4 Cancer, 2019, 2	1940-0002, Presenta diversatilia etilu eti eti Presenza yaite di Presenzantali (SA, estimativati etili di A-RU) VPC (F) El Ren +NP-NP-NPI (F) Desher 2019	Department of Parings, Detrocity of Instant Parine, Parinet, Pr. VII Parine Technological Control Parinet Institutente Demarket Parinet Instant Institutente Demarket Fair, Restructure, NC, VII Parine Vestanti, Institute Institutent Demarket Restructure, SC, VII Benjagen Parine, Restructure, SC, VIII	Releval The denses characteristic caused to the largest for law devented amplitudes production sendebalic functionary approximation of the standard sequence and a fragmental and functiones approximation productions. We conducted equations need aff indications in Nano menagements, a process with interspective autoisments with differences in section and provides and provides interspective and approximations. The section and approximation interspective autoisments with differences in sections. The section approximation interspective and approximation approximation and approximation interspective autoisments and approximation approximation ap
DECN.NO.000 Market and the Company of the	One Kill malpake appender und is fully betred all hopes, seeing Adrespon ones factories in search with adress grid (Mary) (-Koll), section, (Mary) (-Koll), are to search matchings (Mary)(-Koll), auch-sear contented with sign (-1). Krag) (FU) or tex (-5). All quilles), pro- tables trains, the section factories approximation applicability, provide tables anomed train (FU), 40%, section factories approximations applicability. Build we avoid durate train (FU), 40%, section factories applicability. The section of the section of the FU) and the method and trained trained to the FU). Build we are advanted to applicability.	¹⁴ Supervise of Engineering (Section 2), and ¹⁴ Supervised Section 2), and ¹⁴ Declaration Fraged Association ¹⁴ Declaration Fraged Association ¹⁴ Declaration 20, and ¹⁴ Declaration ¹⁴ Declaration 20, and ¹⁴ Declaration ¹⁴ Declaration 20, and ¹⁴ Dec	Bingfirth bits search webpactforms Answer went in webpits searces that Minister and the the webpits by twenting any weight of address for the webpits of the the address and the search of the the address of the bits and the searce of the searce and the the bits of the searce of the searce and the searce and the statement of the the address of the bits of the searce of the searce of the searce of the matching of the searce of the searce of the searce of the searce of the searce of the searce of the distance of the searce of the searce of the matching of the searce of the searce of the searce of the distance of the searce of the searce of the field and the searce of th	or import howers. A struct are availed in import how in the import in the structure of the structure in the structure of the structure of interactions. We structure of the struc- asses to assessment the studies applicant of the structure of the structure of the properties, structures of structure in properties, structures and structure structure. A structure of the structure structure of the structures of the struc- ture of the structures.	In a drephalogeness, a classific finance accord by the impact finance and the institution behaviors and the institution that any advectory of the physical state of the institution applications that pulsaps and advector that a special method of the physical state of the institution of the physical method and advectory of the institution of the institution method and advectory of the institution of the institution of the institution of the institution of the institution of the institution of the institution of the institution of the institution of the institution of the institution of the institution behavior and advectory of the institution of the institution institution of the institution of the institution of the institution behavior. In the institution of the institution of the institution behavior. In the institution of the institution of the institution institution of the specialized state state and the institution of the institution behavior. In the institution of the institution of the institution of the institution of the specialized state institution of the institution of the institution of the specialized state institution of the institution of the institution of the specialized state institution of the institution of t	windspiron instandardia (M). Which is time material and printed significant significant segments in the segmentation of the segmentation of the segmentation of the segmentation of the second segment and the segmentation of the second second second segments are associated as the second sec	Name in kearcine theorem in the second and the seco	In their one with, Wite production that accessed training para suggests multi- tice structure and an accession training that are also that the fact of the access the structure and an accession training that the structure training that the parater accession training of the accession training training that the structure accession training that the structure training training that the structure accession training that the structure training that the structure training training that the structure training training that the structure training training that the structure training training that the structure training training training that the structure training training that the structure training training training training training that the structure training training training training training training training training training training training training training training training training training and the structure training training training training training training training and the structure training training training training training training training and training training training training training training training training training and the structure training training training training training training training training and training training training training training training training training training and training
The solution over the solution over the transform the solution over the solution over the transform the transformation over the transformation over solution for the parallel protocomplexities the transformation over the transformation over the solution for the parallel protocomplexities the transformation over the transformation over the solution overe	binduction	Balaga Santi Asan Fandan Million 1970-BB Santi Da di Britali Sana Barbarla I manadar And	Additionally, see found profittilitary orielector of the largest percebbing A: series populations presits research this system. Finally, we ar- phosite be modified, as chear generits breaks of	d'excert trigretien and game flow in one o in Peranti, suggesting the potential for report that previous sametriation units de nat solid largered the boal population	 Introduction Among the three existing orders of anythitams. Couldeta just and Source Deep and South/CVJ. the last new is the most diver- tished anythitam theorem characterizations, council for the lange anythican theorem. 	e [1] and also widely affected by the		expression at early and loss infection region products for infection interests, and sug- parts: that preventing a conduction immunit requires application for much the sourchrops duction for surviving chyprodisequences in this particuly succeeding species.
No also has been for these interpretations (HED-MC). The separimetry one control for the descents fails, weather fails the format literary for existing fails for the format distantions resonances (Sarah' CDMR). The Property Amplitude Testing and Committee Property and additional and Committee Testing Property and additional and Committee Testing (Committee) for the formation to the Committee Testing (Committee) for the formation to the Committee Testing (Committee) for the formation to the Committee Committee Committee Committee (Committee) for the formation to the Committee Committee (Committee) for the Committee Committee Committee (Committee) fo			Send. Our data his the groundwork for per- vance our understanding of hose imperiality of services and the sense of the sense of the amplitudes, cancer of the dataset, more captern	pecies might be reacand from antirection.	We sequentiate to be tagin one of angulatoms thus in the second This pulsages multicly takes an applications at the second constan- and stars (2): However, as all amplitudes that have been repor- equely. Some of them is the second constant sequences are constant to the second stars of the second stars and the momentum stars. Angular is the constant properties are not applied by the second star of the second star of the the sequences the second star of the second star of the second stars that are starten starten starten and the second star of the second stars are set of the second star of the second stars of the second starten and the second starten starten starten starten starten to second starten starten starten starten starten starten starten the second starten starten starten starten starten starten starten the second starten starten starten starten starten starten starten starten starten starten starten starten starten starten starten the second starten starten starten starten starten starten starten starten starten starten starten starten starten starten starten starten starten st	A particularly in the Neuropein (20-1) of plane (abdomen, policie patch, pen ed to M in statuth have been address and, theoretice, are considered to be d a least-measured openers regarding [21]. In this, population declines of the control, NgMand paperbilities of	ters Economican, Decol, & Wood 2017	ediptotes analytics, diversifying, but provide these lines providents:
ALM DE PRE-IN-SPECIFIC DE PARTA	tors limber and it him 1.11	10 A 2020 and Wiley & Service	algorithmic and purport pit-	Out Dauge Box 2011;17:00-75	Restative 2008, 71, 626, doi:10.2092/second-s1010048	resulption/oursitestables	manage brings bitty page 2010	alternative sector and a sector

Goal 4: Begin experimental frog reintroduction trials with surplus offspring.

This year Dr. Allie Byrne joined SCBI as a post-doctoral fellow working to examine the genes of Atelopus in specimens at the Smithsonian's National Museum of Natural History that were collected before Bd related declines and comparing them with genes from surviving animals. A second piece of the project, once Covid travel restrictions are lifted, will be a release trial of *Atelopus varius*. Allie will compare the survival probability of frogs collected pre-Bd, and post-Bd with crosses of the two groups to test the idea of genetic rescue as a reintroduction tool. Allie is working with Dr. Carly Muletz in SCBI's Center for Conservation Genomics and is supported by grants from the Smithsonian Fellowship and Revive & Restore.



Breeding *Atelopus varius* from different localities with differing disease history will allow us to test a 'genetic rescue' hypothesis.



Goal 5: Cultivate and foster an appreciation for amphibians in the public mindset and work on community engagement at the field level.

COVID-19 has forced us to close our primary exhibition area at the Punta Culebra Nature center, and to scale back golden frog day celebrations to a series of online talks. We developed a Spanish-language public service announcement from a golden frog, who draws parallels between the COVID 19 pandemic, and the pandemic affecting amphibians. Overall our public communications abilities were negatively impacted by the pandemic and we generated less new content to share, web traffic was down 40% compared to previous years, while social media followings remained similar to 2019.

Goal 6: Ensure the financial sustainability of the project.

We gratefully acknowledge the financial support from the following primary partners, corporations, foundations and societies who have supported this work. Note these figures reflect expenditures in calendar year 2020 by funding source, not contributions.

Funding Source	Purpose	2020 Expenses (US\$)
SCBI and donors	Coordinator salary, supplies, fellows, travel, insectarium construction.	375,798
First Quantum Minerals (Cobre Panama)	Salaries, operating costs, swab analysis	340,650
The Woodtiger Fund	Research and program support	45,000
Houston Zoo	Insectarium construction	35,198
Zoo New England	Salaries	22,429
Holtzman Wildlife Foundation	Insectarium construction	23,367
Cheyenne Mountain Zoo	Salaries	17,864
National Geographic Society	Reintroduction Research	15,023
SENACYT	Research	2,911
Morris Animal Foundation	Research	1,960
STRI and donors*	Supplies	273
TOTAL		880,200

* These funds include direct project costs incurred in the calendar year 2020, but do not reflect unexpensed funds or in-kind institutional administrative support, utilities, fundraising, public affairs and programmatic support costs generously provided by the Smithsonian Tropical Research Institute who host this project.

Donors

In addition to the contributions from project partners, we are grateful to the following donors who have made additional contributions to the project directly: Susan and Frank Mars, Linda Mars, Sey and Pearl Moskowitz, Liliane Willens, The Woodtiger Fund, The Shared Earth Foundation, The Anela Kolohe Foundation, National Geographic Society, Cervecería La Rana Dorada, Baton Rouge Zoo.

2019 Online Contributions

Our sincere thanks to the following individuals who contributed \$25 or more online: Ryan Amenta, Promise Bauers-Garcia, Lauren Burdette, Shannon Dade, Gregory Heilman, Sabrina Hickerson, Zoe Hilton, Aimee Jackson, Ian McKinney, Mallory Miles, Martijn Oei, Tenley Peterson, Hugh Rand, Eric Stubbs, Hung-Shiu Ting, Elizabeth Wade, Gregory Wilson, Bryan Yonka.

Staff

Lead Scientist & International Coordinator - Dr. Brian Gratwicke Project Director, Panama - Dr. Roberto Ibáñez Facility Manager Gamboa – Jorge Guerrel. Technical Staff - Amaranto Cabezón, Kenia Cabezón, Lanki Cheucarama, Nancy Fairchild, Orlando Garcés, Estefany Illueca, Tina Mejía, Jennifer Warren Graduate Students Blake Klocke, Alyssa Wetterau. Post Doctoral Fellows – Luke Linhoff, Andreas Hertz.

Steering Committee

Bob Chastain, President and CEO *Cheyenne Mountain Zoo*; Dr. Steve Monfort, Director *SCBI*; Dr. Oris Sanjur, Acting Director *Smithsonian Tropical Research Institute*; John Linehan, President and CEO *Zoo New England*; Jamie Kratt, *at-large member*.

Implementation Committee

Nicole Chaney Cheyenne Mountain Zoo; Dr. Brian Gratwicke & Matthew Evans Smithsonian's National Zoological Park and Conservation Biology Institute; Dr. Roberto Ibáñez & Jorge Guerrel Smithsonian Tropical Research Institute; Dr. Eric Baitchman & Bryan Windmiller Zoo New England.

2020 Volunteers

John Berkholtz, Michelle Castellanos, Leslie Finster, Elliot Lassiter, Gerald McNeil, Amadeus Plewnia, Julie Weisman.

Acknowledgements

We are very grateful to the following people and organizations for their invaluable support and advice in the design and execution of this project: Blanca Araúz, Pamela Baker-Masson, Lisa Barnett, Matt Becker, Nicole Bernat, Roberto Borrell, Ed Bronikowski, David Castro, Gina DellaTogna, Rivieth De Liones, Linette Dutari, Angie Estrada, Rob Fleischer, Marie Francey, Luis Guardia, Arturo Higuera, César Jaramillo, Beth King, Virginia Kromm, Erick Lam, Juan Mate, Daniel Medina, Annalisa Meyer, Cathi Morrison, Carly Muletz-Wolz, Isis Ochoa, María de los Ángeles Pérez, Allan Pessier, Rick Quintero, Edwin Rangel, Corinne Richards-Zawacki, Xenia Saavedra, Oris Sanjur, Nucharin Songsassen, Diorenne Smith, Raineldo Urriola, Anthony Vega, Jamie Voyles & Doug Woodhams.

























